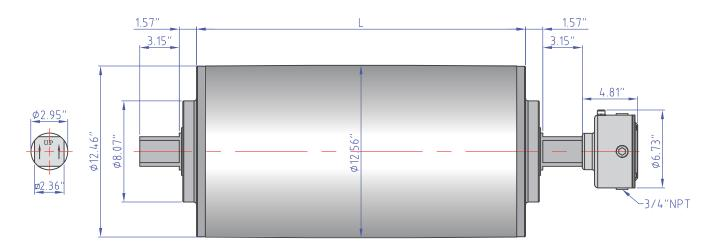


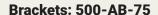
TM315A75 Drum Motor (matching Idler KT315A75**)

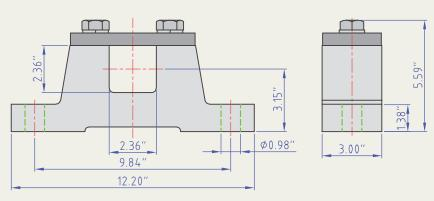


Standard drum motor face widths* (L) in inches:

33.46	35.43	37.40	39.37	41.34	43.31	45.28	47.24	49.21	51.18	53.15
55.12	57.09	59.06	61.02	62.99	64.96	66.93	68.90	70.87	72.83	74.80

^{*}Some face widths are not available in all horsepowers. For minimum available face widths: <u>Click Here</u> to View Chart.





^{**}Idler dimensions are identical to the drum motor with no junction box.